

# Health Equity in the Rural North: Peer Learning Sessions 2023

California Center for Rural Policy at Cal Poly Humboldt &

Rural Association of Northern California Health Officers





Humboldt.

### Your Hosts:



The Rural Association of Northern California Health Officers (RANCHO) is an eleven county consortium consisting of Public Health and Health Services Department Directors, Assistant Directors, Health Officers, and Deputy Health Officers in the far northern region of California.

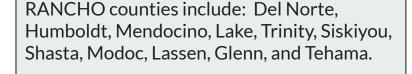


# Humboldt.

The California Center for Rural Policy (CCRP) at Cal Poly Humboldt is a research, evaluation, and policy center focused on improving the health and well-being of rural people and environments.

CCRP and RANCHO are partners on a grant from the California Department of Public Health. The grant is focused on improving health equity and promoting an equitable recovery from COVID-19.

## **Regional Context**



RANCHO counties combined comprise about 2 percent (701,548) of California's total population but roughly 21.6% (35,291 sq. ni.) of California's total land area.


Populations of RANCHO counties range from less than 9,000 people to  $\approx$ 180,000.

### **RANCHO Overview**

- RANCHO counties consistently rank below most other counties in the state on key health outcome measures related to length and quality of life. In 2022, nine of the eleven RANCHO counties fell within the lowest quartile of the health outcome rankings across the state.
- Similar concerns in county-level community health assessments: Lack of housing, limited access to health care and behavioral health care, socioeconomic disadvantage, geographic isolation, and high-risk health behaviors.
- LHDs highlighted health disparities for the following groups: Tribal populations, Latinx populations, populations living in poverty, aging populations, those who are geographically isolated, and those who are experiencing substance use or mental health issues.
- Behavioral health-including substance use and suicide-are cited as contributing factors for morbidity and mortality in the RANCHO region.

#### Upcoming Peer Learning Sessions

- Peer learning sessions will cover a variety of topics and will feature the work of practitioners who live and work in rural California. Sessions will cover innovative work in RANCHO to improve health equity and what this work looks like in a rural context.
- The next peer learning session will be on May 15th from 4-5pm with CCRP presenting on the results of their report - <u>California's Rural North: Health Equity Landscape Scan</u>. A registration link will follow this session.
- Future peer learning session topics will be centered around the expertise of RANCHO counties. Topics include, but are not limited to: disaster recovery / emergency preparedness, epidemiology, equity strategic plans, and death review teams.



# **CCRP Team & How To Reach Us**

- Dawn Arledge, Executive Director at <u>Dawn.Arledge@humboldt.edu</u>
- Devin Flynn, Research Analyst at <a href="mailto:Devin.Flynn@humboldt.edu">Devin.Flynn@humboldt.edu</a>

Please contact CCRP at (707) 826-3400 at any time to ask questions, give input, or schedule a meeting.



# Shasta County Overview

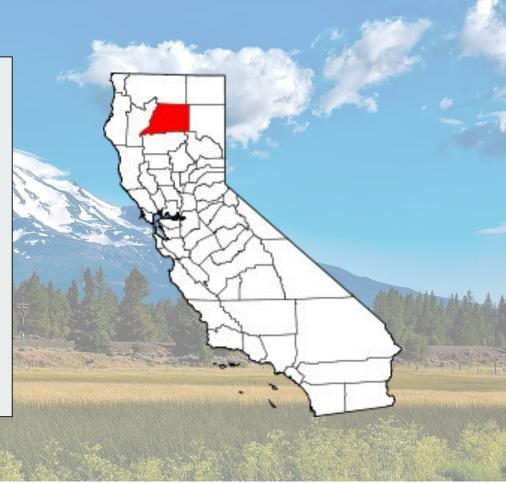
Today's peer learning session will feature Community Organizers in Shasta County.



Shasta County Health & Human Services Agency Shasta County is the largest county in RANCHO based on population (≈ 180,000). It is located in the northern portion of the Sacramento Valley and touches the southern portion of the Cascade Range.

Shasta County is bordered by five other RANCHO counties: Siskiyou, Trinity, Tehama, Lassen, and Modoc counties.

Shasta County is bordered by one non-RANCHO county: Plumas County.



### Health & Income Statistics

Total Population: **181,935** 

Percentage of people living in poverty: **15.1%**, higher than CA at 12.3%

Percentage of population eligible for Medi-Cal: **40.4%**, slightly above CA at 38.7% Estimation of Public Health FTEs: **≈150** 

Percentage of K-12 students who qualify for Free and Reduced Price Meals: **54.2%**, slightly lower than CA at 57.8%

Overall Health Ranking: **46th** out of 58 counties

#### Questions to ask yourself after the presentation

Does your county engage in work similar to the Community Organizers in Shasta County? If so, how?

What are some of the takeaways from this presentation? How might you be able to use what you learned today in your own work?